

EUROPEAN CHAMBER OF COMMERCE IN HONG KONG 香港歐洲商務協會



EUROPEAN CHAMBER OF COMMERCE IN HONG KONG 香港歐洲商務協會

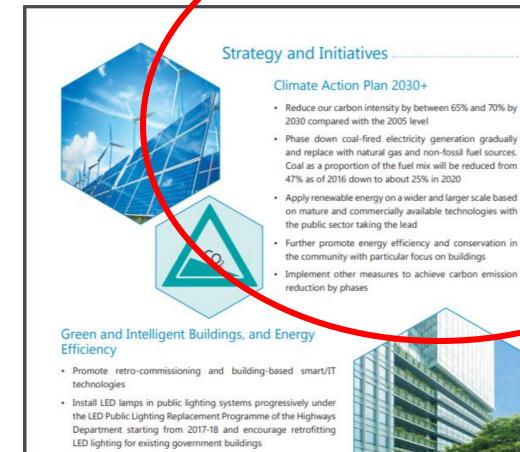
Renewable Energy Development of Europe & Asia Perspectives for HK

Tom Uiterwaal - Chairman Environment & Energy Business Council (EEBC)



67% of all Carbon Emissions in Hong Kong is from Electricity Generation.

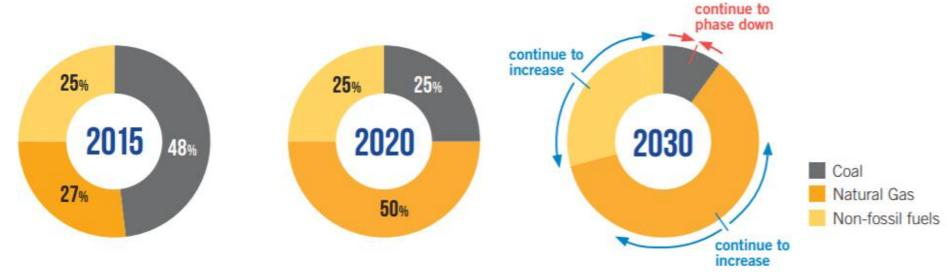
ROPEAN CHAMBER BLUE PRINT.....SMART ENVIRONMENT



· Continue to include requirements, such as green building design, provision of smart water meter system, electric vehicle charging facility and real-time parking vacancy information for new land sale sites in Kowloon East, with a view to developing a green and smart community

REDUCING CARBON EMISSIONS # # # #


Hong Kong's Climate Action Plan 2030+



- Up to 2020 main focus on replacing Coal by Natural Gas.
- Second focus on growing Nuclear Electricity Generation.
- No clear targets for 2030 and beyond.

REDUCING CARBON EMISSIONS # # #

"Hong Kong's <u>Realisable RE Potential</u> up to 2030"



- Current Renewable Energy portion < 1%.
- Focus on Sun, Wind and Waste-to-Energy.
- No clear targets for 2030+
- Defining what's maximum possible (3–4%)
- Support via Feed-In Tariffs and Certificates

REDUCING CARBON EMISSIONS # # #

HK government's feed-in tariff plan for renewable energy:

- Goal: 660 Megawatt by 2030 (1-1.5% of total power consumption)
- Status May 2019:
 - 2800 projects approved
 - Current production: 4 Megawatt
- HKD 3 HKD 5 per Kilowatt hour (kWh) vs. regular rates of HKD 1.12 1.15.
- Only for Sun and Wind what happened to the Waste-to-Energy?

REDUCING CARBON EMISSIONS # # #

HK government's feed-in tariff plan for renewable energy:

If the electricity of the RES-E plant (of a capacity also higher than 100 kWp) is sold under the feed-in tariff as an exceptional case, the tariff has to be reduced by 20% (§ 53 EEG 2017).

| | Onshore: €ct 4.66 - 8.38 per kWh (according to duration of payment) (§ 46 EEG 2017) minus €ct 0.4 per kWh (§ 53 no. 2 EEG 2017); Offshore until 2020: €ct 3.9 - 1.4 per kWh (according to duration of payment and scheme chosen by plant operator) (§ 47EEG 2017) minus €ct 0.4 per kWh (§53 no. 2 EEG 2017). |
|----------------------|---|
| Solar energy | The amount of tariff depends on the site of production and the installed capacity. ■ specific building-mounted systems (e.g. roofs, facades, noise barriers, other building) €ct 8.91 – 12.70 per kWh (§ 48 par. 1 and 2 EEG 2017) minus €ct 0.4 per kWh (§ 53 no. 2 EEG 2017); |
| Geothermal energy | €ct 25.2 per kWh (§ 45 EEG 2014) minus €ct 0.2 per kWh (§ 53 no. 1 EEG 2017) |
| Biogas | Biogas from bio-waste: €ct 13.05 - 14.88 per kWh (according to plant size) (§§ 436 EEG 2017) minus €ct 0.2 per kWh (§ 53 no. 1 EEG 2017); Biogas from manure: €ct 23.14 kWh minus €ct 0.2 per kWh (§ 53 no. 1 EEG 2017) for plants smaller than 75 kW (§ 44 EEG 2017). Landfill gas: €ct 5.66 - 8.17 per kWh (§ 41 par 1 EEG 2017) minus €ct 0.2 per kWh (§ 53 no. 1 EEG 2017); Sewage gas: €ct 5.66 - 6.49 per kWh (§ 41 par 2 EEG 2017) minus €ct 0.2 per kWh (§ 53 no. 1 EEG 2017). |
| Hydro- power | €ct 3.47 – 12.40 per kWh (depending on plant size and date of commissioning) (§ 40 par. 1-4 EEG 2015) minus €ct 0.2 per kWh (§ 53 no. 1 EEG 2017). |
| Biomass | €ct 5.71 – 13.32 per kWh (according to plant size) (§§ 42EEG 2017) minus €ct 0.2 per kWh (§ 53no. 1 EEG 2017). |

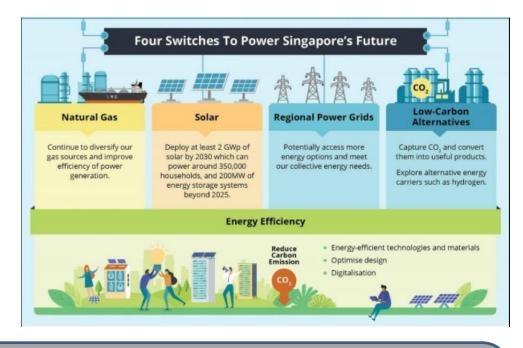
| Coal: | Import |
|------------|--------|
| Gas: | Import |
| Nuclear: | Import |
| Renewable: | Local? |

Scope of the Feed-In Tariff proposal narrower than usual internationally.



SINGAPORE

- Currently 95% Gas and 5%
 Oil/Coal
- By 2030 4% should be solar energy
- the current 260 megawattpeak (MWp) of installed solar capacity to 2 gigawattpeak (GWp).
- Malaysia goal 20% RE by 2025 (currently 2%)
- Strong focus on R&D and energy efficiency

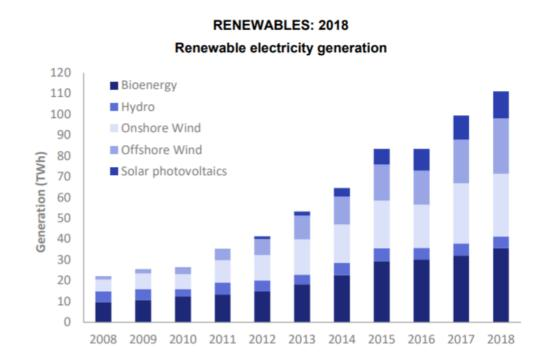


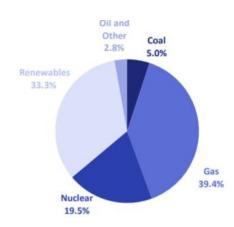
- Regarding Gas and RE ahead of Hong Kong
- RE Targets are higher for 2030
- Imports to increase RE's

RENEWABLE ELECTRICITY 務協會

Percentage change on a

year earlier





PEAN CHAMBER

electricity generation in the

U.K. was 33.3 percent in 2018,

second only to gas.



| Renewable electricity generation | | |
|----------------------------------|------|-------|
| Onshore wind | 30.4 | +4.6 |
| Offshore wind | 26.7 | +27.6 |
| Hydro | 5.5 | -7.8 |
| Solar PV | 12.3 | +12.1 |
| Bioenergy | 35.6 | +11.6 |
| All renewables | 14.1 | +11.8 |

2018

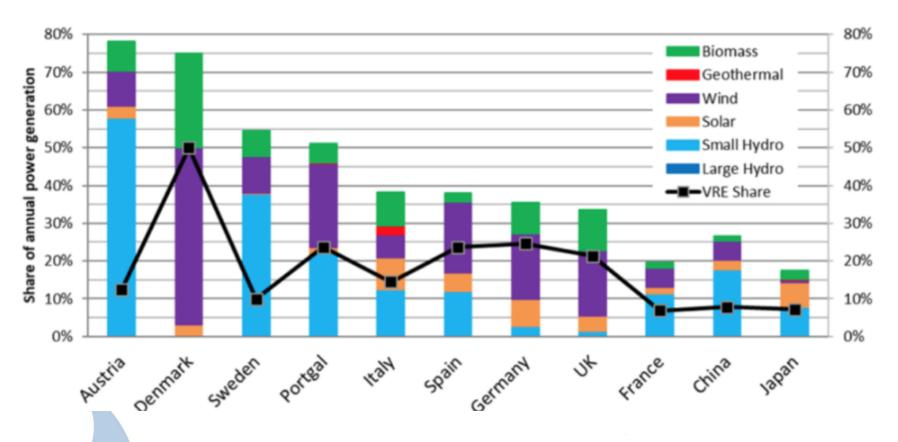
TWh

The renewables' share of



EUROPEAN CHAMBER OF COMMERCE IN HONG KONG 香港歐洲商務協會

Europe

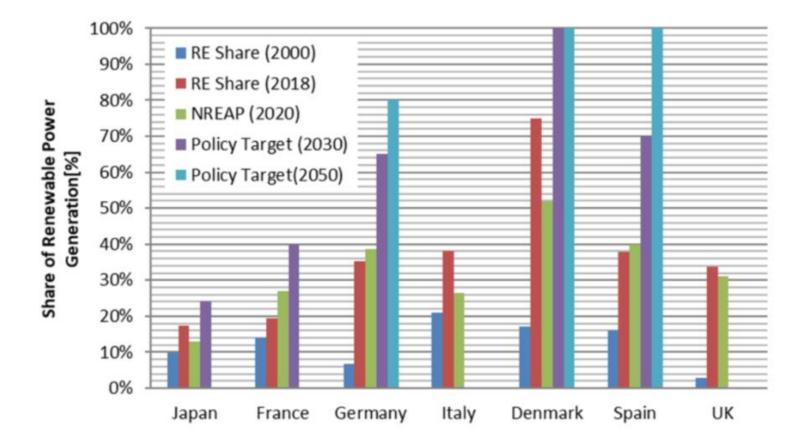


Comparison of the share of renewable energy to the power generation of European countries and China with Japan (2018)

EUROPE



EUROPEAN CHAMBER OF COMMERCE IN HONG KONG 香港歐洲商務協會



European countries and Japan's introduction of renewable power and its target



EEBC recommends the Hong Kong Government to support Renewable Electricity Generation by:

- The EEBC fully supports the introduction of a <u>Feed-In Tariff</u> system, however, for <u>a wider range of Renewable Energy Sources</u>.
- Define <u>Mandatory Renewable Electricity Targets</u> (and separate from Nuclear).
- Include both local and <u>international</u> sources of Renewables
 - Imports of Renewable Feedstocks
 - Imports of Renewable Electricity



EUROPEAN CHAMBER OF COMMERCE IN HONG KONG 香港歐洲商務協會

THANK YOU